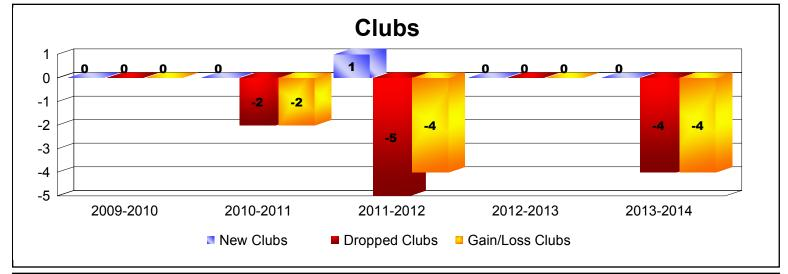
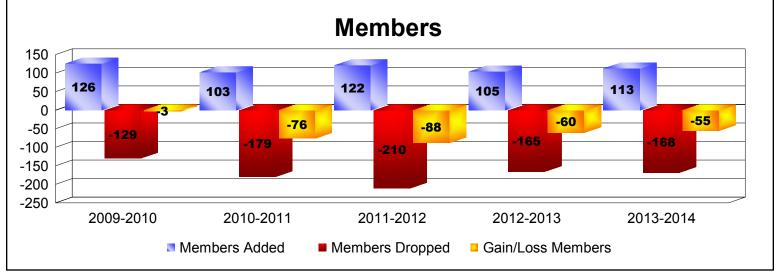
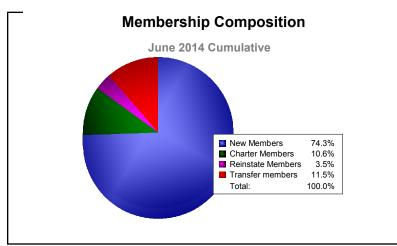
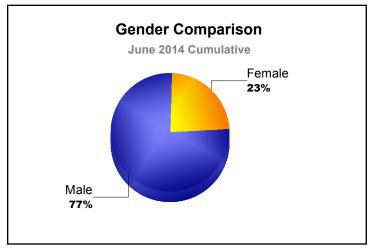
District 5 SKN As of June 2014 Cumulative

Year	New Clubs	Dropped Clubs	Gain/ Loss Clubs	New Members	Charter Members	Reinstate Members	Transfer Members	Total Member Added	Total Members Dropped	Gain/ Loss Members
2009-2010	0	0	0	114	0	4	8	126	-129	-3
2010-2011	0	-2	-2	77	0	19	7	103	-179	-76
2011-2012	1	-5	-4	88	20	8	6	122	-210	-88
2012-2013	0	0	0	93	0	1	11	105	-165	-60
2013-2014	0	-4	-4	84	12	4	13	113	-168	-55
Average	0	-2	-2	91	6	7	9	114	-170	-56









MBR0065 Page 1 of 1 9/2/2014 12:31:18PM